

# Arms Trade Treaty: Status of Participation

Dumisani DLADLA, Head of the ATT Secretariat 05 February 2020



# **General overview**

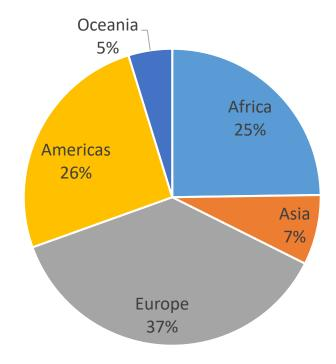
	No.	
States Parties	105	
Signed and ratified	93	
Signed and approved	2	
Signed and accepted	2	
Acceded	8	
States that have <u>signed</u> but not ratified, approved, or accepted	32	1 1%
States that have signed but indicated they <u>do not intend to</u> <u>become a party</u> to the Treaty	1	
States that have <u>not joined</u>	56	



## **Distribution of States**

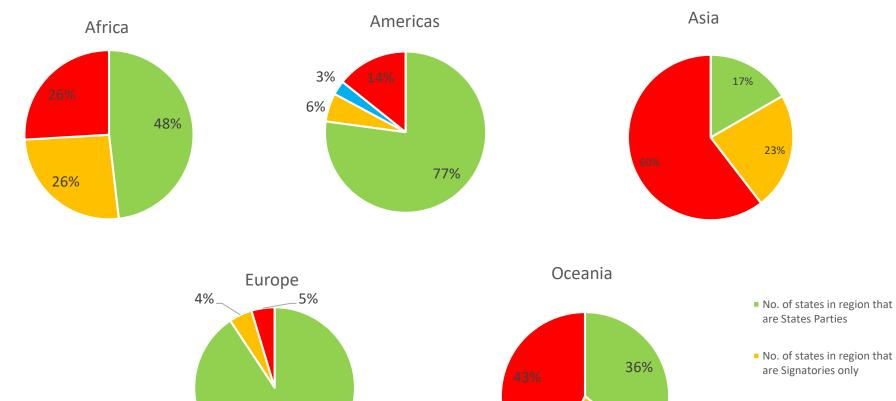
**Distribution of States by region** Oceania 7% Africa 28% Americas 18% Europe 22% Asia 25%

#### **Distribution of ATT States Parties by region**





# **Regional overview**



21%

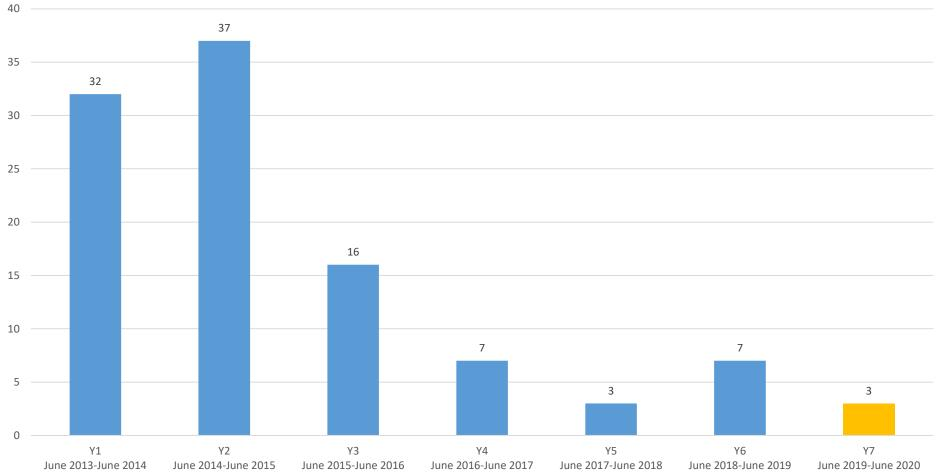
91%

- No. of states in region that signed but no intent to become a party
- No. of states in region that have not joined



### **Participation rates**

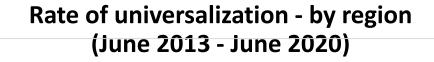
Rate of universalization (June 2013 - June 2020)

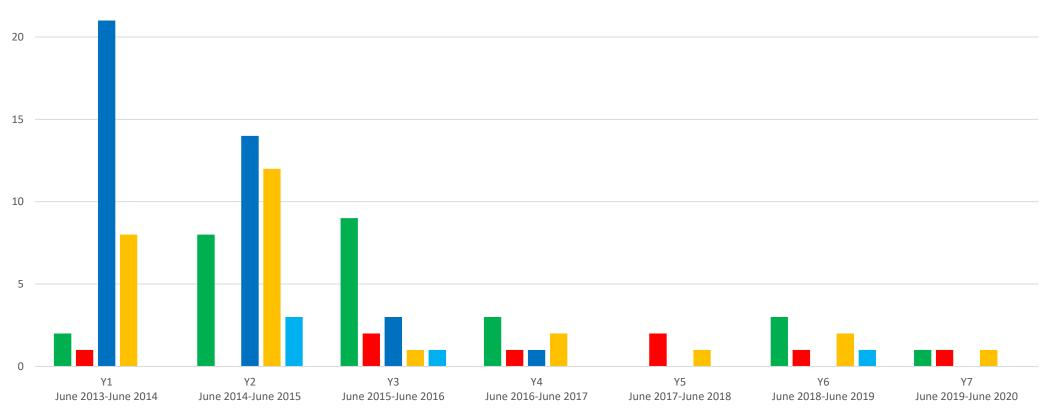




### **Participation rates**

25





■ Africa ■ Asia ■ Europe ■ Americas ■ Oceania